Determination of Schedule Line Category in SAP SD



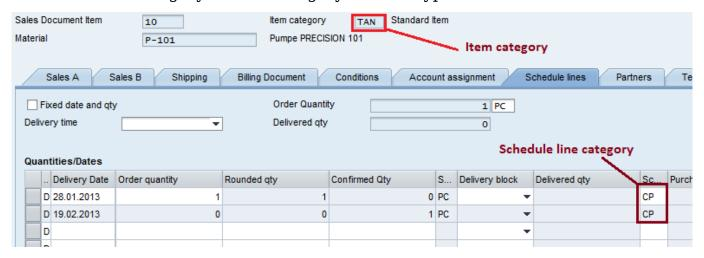
Schedule line category:

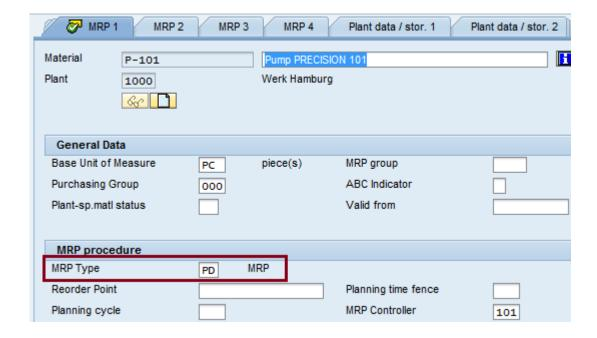
In SAP SD process, schedule line category in sales order decides whether or how the system passes on requirements to materials requirements planning (MRP).

Determination:

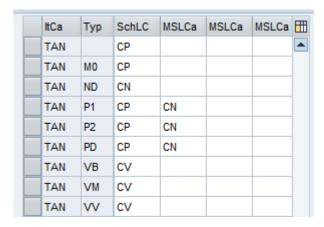
Schedule Line catagory is automatically determined in an sales order (but may be changed manually if set up) based on the following:

Schedule Line category = Item category + MRP Type of material.





IMG: Sales and Distribution > Sales > Sales Documents > Schedule Line > Assign Schedule Line Categories



Define schedule line category:

IMG: Sales and Distribution > Sales > Sales Documents > Schedule Line > Define Schedule Line Categories - TCode VOV6



The key fields here are:

Movement Type (601): This is the movement type that will take place when a Goods Issue is done.

Req. Assembly: Requirement visible in MM (example in tcode MD04)

Availability: Availability check to take place

Schedule line category has two alphanumeric key:

1) First character of key uses -

Char	Uses
A	Inquiry
В	Quotation
С	Sales order
D	Returns

2) Second character of key uses -

Char	Uses
Т	no inventory management, e.g. services
X	no inventory management with goods issue
N	no planning
P	MRP
V	consumption-based planning

Schedule Line category in different sales document.

Inquiry:

- No availability check .
- Not relevant for delivery.
- Schedule line is for information purpose.

Quotation:

- Schedule line is not relevant for delivery.
- No Movement type(Movement type describes type of material movement).

Order:

Schedule line is relevant for delivery.

• Movement type is 601.